

CONTENTS

Blue Ridge Interagency Council on Homelessness	2
2023 Survey Team	3
About this Report	4
Methodology	5
Part One: Key Findings	6
Part Two: Supplemental Survey Data	10
Conclusion	12
Acknowledgements	14
Appendix A: Definition of Terms	15
Appendix B: 2023 Data Detail	17
Appendix C: Housing Inventory Count	27
Appendix D: Survey Instruments	29

BLUE RIDGE INTERAGENCY COUNCIL ON HOMELESSNESS

CHAIR

Paula Prince, Ph.D., Radford University Carilion

MEMBERS

Andrew Pulley, Roanoke City Police Department Anne Marie Green, Council of Community Services Annette Lewis, Total Action for Progress Bill Duncan, Blue Ridge Independent Living Center Kathleen Talbot, Blue Ridge Behavioral Health Care Bryan Hill, Roanoke Valley - Alleghany Regional Commission Carly Villarreal, Carilion Clinic Dave Prosser. Freedom First Credit Union David Bustamante, Roanoke Redevelopment & Housing Authority Debbie Brown, Greene Memorial United Methodist Church Felicia Prescott, Alleghany Highlands Community Services Isabel Thornton, Restoration Housing Sue Goad, Roanoke County Department of Social Services Judy Hough, Community Volunteer Judy Cusamano Smith, Radford University Carilion Keith Holland, City of Roanoke Kristin Adkins, Roanoke City and Alleghany Health Districts Toni McLawhorn, Virginia Career Works-Blue Ridge Lee Clark. Rescue Mission of Roanoke Loretta Freeman, Church Women United Malora Horn, Roanoke City Public Schools Matt Crookshank, City of Roanoke Russell Clay, Captain, Salvation Army Tanyia Jones, Salem VAMC Sherry Stull, Scott Hill Retirement Community















SURVEY TEAM

Debbie Brown (Greene Memorial United Methodist Church)
John VanBalen (HAT)
Josh Guzman (HAT)
Josh Worth (HAT)
Judy Smith (Radford University Carilion)
Kate Donaldson (Salem VAMC)
Tamisha Trent (HAT)
Tanyia Jones (Salem VAMC)
Radford University Carilion Physician Assistant Students



ABOUT THIS REPORT

Point-in-Time (PIT) counts of sheltered and unsheltered people experiencing homelessness occur yearly in each jurisdiction in Virginia, and across the country. This count offers a snapshot of homelessness on a single night and takes place in late January. In order to qualify for federal homeless assistance funds, the U.S. Department of Housing and Urban Development (HUD) requires communities to perform this task. The Blue Ridge Interagency Council on Homelessness, the governance body for homeless services in the region, is the lead entity that conducts this PIT count.

The data collected provide valuable information to area service providers, policy makers, and the general public on the individual and family challenges and barriers associated with homelessness. Included data available for analysis are the number of people experiencing homelessness within particular populations, such as people with chronic patterns of homelessness, families with children, veterans experiencing homelessness, and young adults between the ages of 18 and 24 who are experiencing homelessness on their own, not in the company of their parent or guardian. Analyzing changes over time in the overall count and among certain populations of people experiencing homelessness is a strength of our data collection efforts.

Homelessness directly affects thousands of Virginians annually. According to the Annual Homeless Assessment Report (AHAR) to Congress by the U.S. Department of Housing and Urban Development, in 2022 there were 6,529 homeless individuals in shelters in Virginia during a 24-hour count taken in January by localities statewide. This represents an increase of 22.4% over those counted in 2021.



The mission of the Blue Ridge
Continuum of Care is to ensure that homelessness is rare, brief, and non-recurring.

METHODOLOGY

This 2023 Point-in-Time Count and Homeless Survey Report presents data obtained on a single night in January from sheltered and unsheltered people in the Blue Ridge Continuum of Care Region of Virginia: Alleghany County, Botetourt County, Craig County, Roanoke County, and the cities of Covington, Roanoke, and Salem. The instruments used to collect survey data were the Vulnerability Index – Service Prioritization Decision Assistance Tool (VI-SPDAT) v2.0 for single adults, the VI-SPDAT v2.0 for families, and 17 supplemental questions. The survey was administered voluntarily. Families with children were only surveyed once as a household. Adults in households without children were surveyed individually. This report also includes hard count data and survey data obtained directly from the Homeless Management Information System (HMIS) for most programs. Data from the Homeless Management Information System can be pulled throughout the year and used by the community to analyze trends, assess needs and evaluate system-level and program-level performance.

The VI-SPDAT v2.0, the Continuum of Care's primary common assessment instrument, is administered to all homeless individuals and/or families upon entry into the region's coordinated system of care to determine 1) the level of vulnerability of an individual or family; and 2) to prioritize services based on vulnerability. Data from the VI-SPDAT are entered into the Homeless Management Information System (HMIS) in addition to other essential elements such as demographic characteristics, homelessness and housing histories, and income and benefit amounts.

Individuals fleeing domestic violence were counted and surveyed by program caseworkers outside of the HMIS (N=41). These data were then aggregated with the overall count and other survey responses.

Data for individuals identified as unsheltered (N=37) were obtained and recorded on paper forms used by homeless service providers and community volunteers. Staff from the City of Roanoke's Homeless Assistance Team (HAT) and the Salem VA Medical Center led six street teams that visited encampment sites throughout the community. This dedicated group searched the streets, under bridges, in doorways, and in other places to identify, count and interview unsheltered individuals. Homeless service provider staff visited day shelters and known hang-out spots during the day of January 26, 2023 to ensure individuals who may have been missed during the early morning sweep were counted. Additionally, a Resource Fair was held at the Berglund Center, where 80 individuals participated.

PART ONE: Key Findings

All Homeless People

- On January 25, 2023, 334 people were experiencing homelessness in the Roanoke Region. A majority, 88.9% (297), were staying in emergency shelters, and 11.1% (37) were in unsheltered locations.
- 15.9 percent (53) of people experiencing homelessness were children, 78.7% (263) were over the age of 24, and 5.4 percent (18) were between the ages of 18 and 24.
- Between 2022 and 2023, the number of people experiencing homelessness in the Roanoke Region (including Alleghany County) increased by 54.6%(216 in 2022 and 334 in 2023). Homelessness among people staying in unsheltered locations decreased by 2.6%. (38 in 2022 and 37 in 2023).
- A trend of decreasing numbers since 2012 in the Roanoke Region shows that homelessness has decreased by 40.5% (561 in 2012 and 334 in 2023).

Homelessness by Household Type

- There were 245 people experiencing homelessness in adult-only households, accounting for 73.4% percent of the homeless population.
- There were 89 people in families with children experiencing homelessness, representing 26.6 percent of the homeless population. Of people in families with children, 60.0 percent (53) were children under the age of 18.
- Between 2022 (186) and 2023 (245), homelessness among individuals increased by 31.7 percent.
- Homelessness among people in families with children counted on a single night increased by 196.7% between 2022 (30) and 2023 (89).

Homelessness by Subpopulation

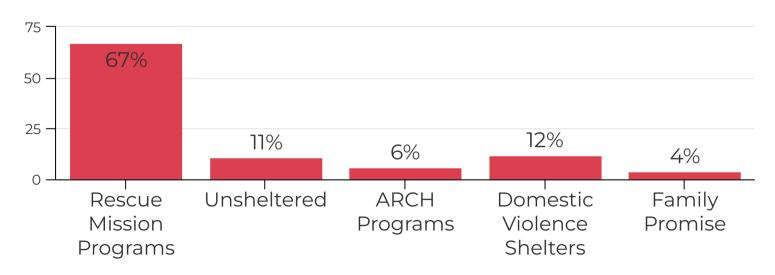
- In January 2023, 30 Veterans were experiencing homelessness, representing an increase of 57.9% over 2022 (19). All thirty (30) veterans were homeless in households without children. Eleven veterans were chronically homeless, and four were unsheltered.
- There were 55 individuals in adult-only households with chronic patterns of homelessness. There was one family that included two individuals who were identified as chronically homeless.
- Chronic homelessness increased by 46.2 percent between 2022 (39) and 2023 (57). Chronic homelessness has decreased by 61.7 percent since 2012 (149).
- There were 18 unaccompanied homeless youth between the ages of 18 and 24 counted in January 2023. Sixteen of these youth were in adult-only households and one of the eighteen individuals was unsheltered. There were two homeless youth counted in parenting youth households.

POINT-IN-TIME COUNT BY PROGRAM

Point in Time Count by Program

The chart below shows the number of individuals and families counted and sorted by the programs and agencies that served them when the count was conducted on January 25, 2023. The Roanoke Rescue Mission is the largest emergency shelter provider in the Blue Ridge Continuum of Care. Sixty-seven percent (224) of the homeless population (334) counted in 2023 were sheltered at the Rescue Mission. This is a lower percentage than in previous years. Prior to the COVID-19 pandemic, the Mission had seventy-nine percent (252 of 319) of the individuals identified in the 2019 PIT Count.

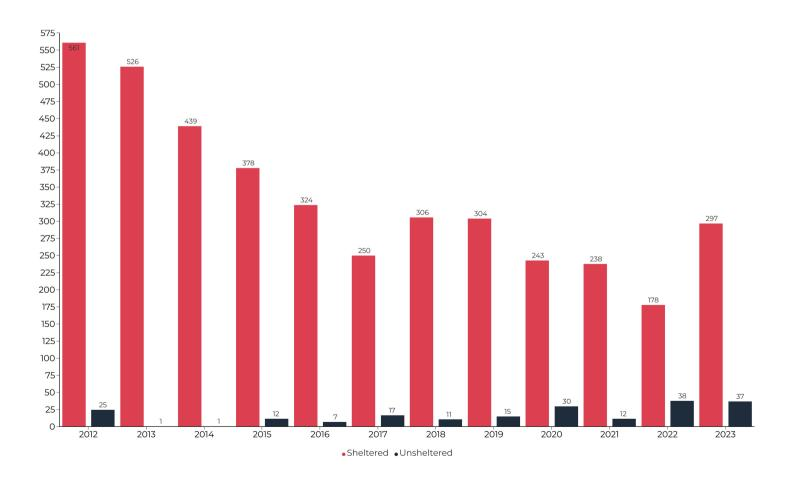
Program	Number of individuals in families	Number of individuals in households without children	Number of veterans	Number of chronically homeless	Number of youth	Total number of individuals
ARCH BRBH	0	2	0	0	0	2
ARCH Families and Single Women	0	9	1	1	1	9
ARCH Veterans Housing/GPD Contract	0	9	9	3	0	9
Family Promise Housing for Families with Children	12	0	0	0	0	12
Rescue Mission Men's Shelter	0	124	14	27	5	124
Rescue Mission Women & Children's Center (WCC)	40	58	1	11	9	98
Rescue Mission Respite	0	2	1	0	0	2
Safe Home Systems	0	3	0	0	1	3
TAP DVS	26	1	0	0	1	27
Turning Point	11	0	0	2	0	11
Unsheltered	0	37	4	12	1	37
Totals	89	245	30	56	18	334



TRENDS OVER TIME: 2012 - 2023

Trends in Homeless Count – All Populations

In 2012, the Blue Ridge Continuum of Care (CoC) began a transformation of its service system that included changes in strategies to more effectively reduce homelessness. Based on national research, the new strategies focused on providing targeted homelessness prevention services and rapidly re-housing those who found themselves in a homeless condition and then providing them with tailored supportive services needed for them to maintain housing stability in the long term. The CoC implemented the Housing First model in its housing programs and targeted its Permanent Supportive Housing (PSH) resources to those experiencing chronic homelessness who are most in need of intensive supportive services. Also in 2012, the community began matching households to resources efficiently through standardized processes, which are components of an ongoing effort by the Blue Ridge Interagency Council on Homelessness and the Continuum of Care to improve service provision and effectiveness. Between 2012 and 2023, the number of people experiencing homelessness has been reduced by 40.5% from 561 to 334.



TRENDS OVER TIME: 2012 - 2023

Trends in Veteran Homelessness

The number of veterans experiencing homelessness in 2023 increased by 57.9% in the past year but has declined by 58.3% since 2012. Initiatives such as Michelle Obama's Mayors Challenge to End Veteran Homelessness in 2014 and Roanoke's participation brought additional attention and expanded resources to ending homelessness among the veteran population. In 2023 there were 30 veterans counted, four were unsheltered, and 11 were identified as chronically homeless.

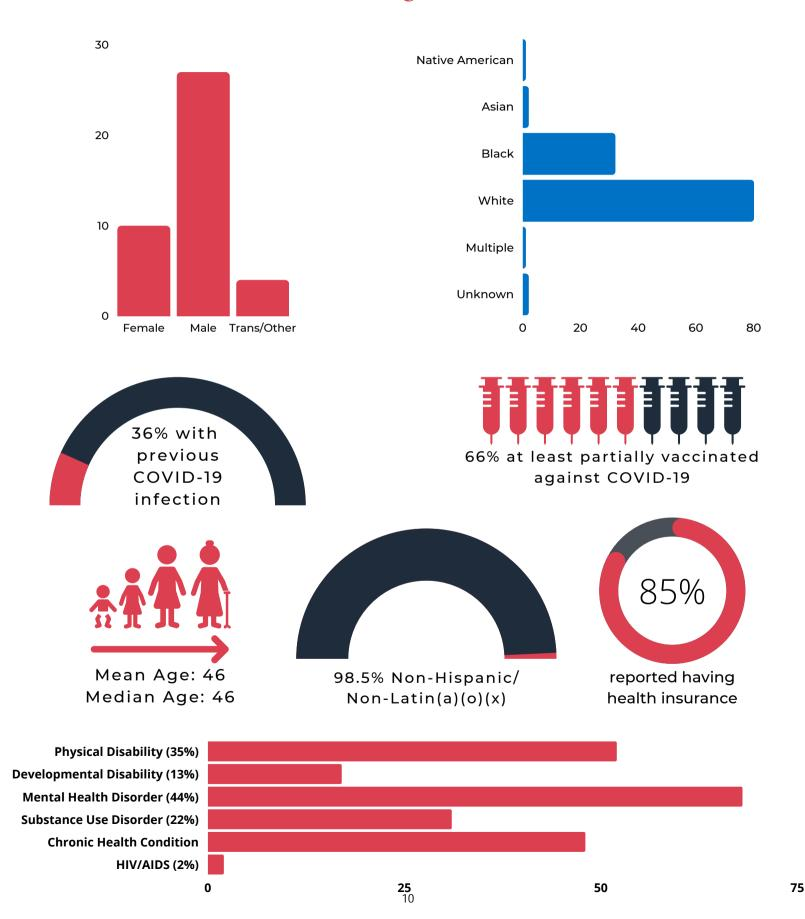
Trends in Chronic Homelessness

In 2023 there were 57 chronically homeless individuals counted. Chronic homelessness refers to an individual or family where the head of household has a disability and has been continuously homeless for a year or more or has experienced at least four episodes of homelessness in the last three years where the combined length of time homeless was at least 12 months. Chronic homelessness is challenging in that individuals and families in this category typically have a mental illness, substance use disorder, or other underlying barriers that have resulted in their homelessness and that require intense service interventions. Reducing chronic homelessness has been a priority for the Blue Ridge Continuum of Care. New strategies and targeted resources have been introduced as part of the system transformation begun in 2012. One such strategy is the use of a "by-name" list where case managers from a variety of service providers come together on a regular basis to identify the needs of the chronically homeless and to prioritize housing placements utilizing objective scoring tools designed to measure vulnerability and level of service needs. Individuals with the most severe needs are prioritized for housing and services first. Use of a "by-name" list where case managers from a variety of service providers come together on a regular basis to identify the needs of the chronically homeless and to prioritize housing placements utilizing objective scoring tools designed to measure vulnerability and level of service needs. Individuals with the most severe needs are prioritized for housing and services first.

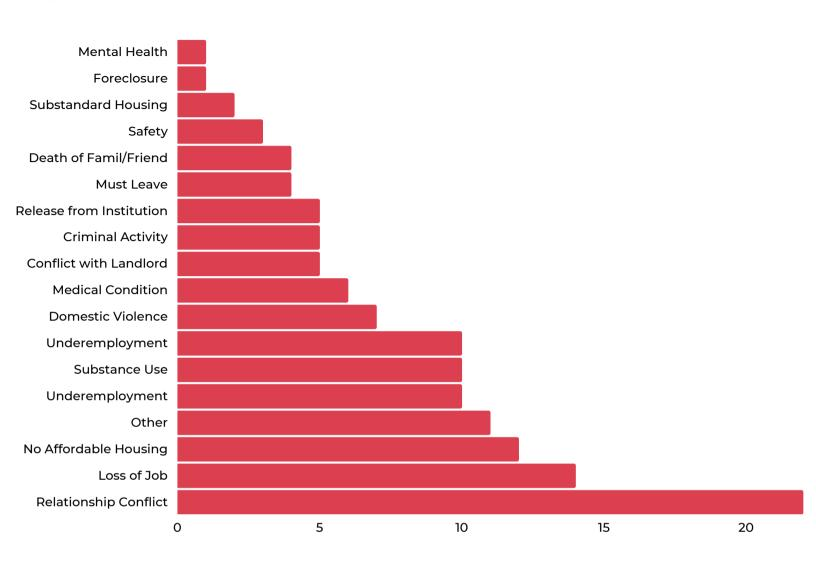
Trends in Family Homelessness

The impact of rapid re-housing strategies on families has been well-researched and proven effective. The Family Options Study published by HUD in 2015 showed that rapid re-housing reduced episodes of homelessness in emergency shelters and that both housing subsidies and rapid re-housing services were cost-effective. Over the period of 2012 to 2023, the Blue Ridge Continuum of Care's efforts to reduce family homelessness through rapid re-housing housing and other interventions have proved to be both cost and program effectiveness. Since 2012, homelessness among families was reduced from 50 families in 2012 to 33 families in 2022, an 34.0% reduction. The number of people in families with children has declined by 32.6% over the same period (from 132 in 2012 to 89 in 2022).

PART TWO: Supplemental Survey Data



SURVEY FINDINGS







CONCLUSION

This year's 54.6% increase in homelessness is the largest single-year increase in our region since data began being reported to HUD in 2009. Our community is continuing to struggle with significant structural challenges related to the ongoing fallout from the COVID-19 pandemic and the lack of affordable housing. Inflation, rising rental costs, the expiration of eviction protections, and pandemic-related benefit expansions have created tremendous pressures on low-income populations in our communities. It has become increasingly difficult for those with limited to resources to meet their most basic needs and maintain stable housing.

Similar to these structural issues, our homeless response system has faced ongoing challenges. Maintaining adequate staffing at agencies providing critical services has been difficult. Individuals experiencing housing instability are suffering from extraordinarily high rates of substance use disorder and mental health challenges. The stressors of the pandemic and economic challenges have created unprecedented stressors for our most vulnerable populations. These challenges have strained our system and have caused anxiety, stress, and trauma for staff at our service-providing partners and for those in need of our services. One of our community's primary service providers – ARCH Roanoke – closed its operations in January 2023. ARCH's closure resulted in the loss of 29 emergency shelter beds in our community and caused instability in critical permanent supportive housing programs serving our most vulnerable neighbors.

Despite these challenges, our work has persisted, and successes have been achieved. Our service system housed a total of 298 individuals in 2022, more than the 289 individuals housed over the previous two years combined. Eighty-four (84) of the individuals housed this year were housed through voucher programs in partnership with the Roanoke Redevelopment and Housing Authority. The system-level homeless preference that we implemented in December 2020 continues to be a critical tool in providing housing stability for our lowest-income populations. Because high rates of individuals exiting our system have done so with long-term rental assistance and case management supports, the percentage of individuals returning to homelessness in our region decreased from 27% in 2021 to 21% in 2022.

As part of our 2023 Point-in-Time Count process, our Continuum of Care conducted a Resource Fair in partnership with the City of Roanoke to connect individuals experiencing homelessness with the services and supports needed to achieve housing stability. Twenty-eight resource tables were staffed by community partners that offered services ranging from mental health support, health care, employment, public benefits, and others. Shuttle services were provided for those with transportation barriers, and a

meal was served to participantswith funding provided by Church Women United. Participants reported that the Fair was helpful in connecting with multiple service providers in one location. Volunteers and community partners reported that interacting with those experiencing homelessness face-to-face helped humanize the issue and dispelled stereotypes.

Critical work in addressing the severe shortage of affordable housing in our community is underway, but much more is needed. According to a housing study prepared for the Roanoke Valley-Alleghany Regional Commission in 2020, there is a shortage of more than 5,000 affordable housing units for extremely low-income households in our region. The City of Roanoke has committed \$6.7 million of HOME-ARP and ARPA funds to develop 50 new units of affordable rental housing targeted to those exiting homelessness. A portion of these funds will be used to ensure individuals have access to other supports, including housing search assistance, case management, and flexible financial assistance needed to obtain housing. Other housing developments in the region, including those utilizing Low-Income Housing Tax Credits, are proceeding. These new units will help address the severe lack of affordable housing in the region, but the projects will take time to complete, and many more are needed.

The development of affordable rental housing that meets the needs of those in our homeless service system needs to continue to be a high priority in our region. Addressing this issue also needs to be a priority at the national and state levels. Increased funding for voucher programs at the state and federal levels is needed.

We all must be advocates for these priorities with our elected officials and decision-makers at all levels of government. Local planning commissions, City Councils, Boards of Supervisors, state legislators, US Senators, and members of Congress all need to know that the need is urgent and that comprehensive action is required. Meaningful and sustainable progress in addressing homelessness cannot be made without much more progress being made in the development of new affordable rental housing and increased funding for rental assistance programs that expand affordability for our lowest-income neighbors.

ACKNOWLEDGEMENTS

Chair, Blue Ridge Continuum of Care Matthew Crookshank

Chair, Blue Ridge Interagency Council on Homelessness
Paula Prince

AUTHOR

Matthew Crookshank

DATA COLLECTORS & ANALYSTS

Ben Bristoll

Brian Burnette

Alison Jorgensen

REPORT DESIGN Alison Jorgensen

APPENDIX A: DEFINITION OF TERMS

Chronically Homeless Individual refers to an individual with a disability who has been continuously homeless for one year or more or has experienced at least four episodes of homelessness in the last three years where the combined length of time homeless in those occasions is at least 12 months.

Chronically Homeless People in Families refers to people in families in which the head of household has a disability and has either been continuously homeless for one year or more or has experienced at least four episodes of homelessness in the last three years where the combined length of time homeless in those occasions is at least 12 months.

Continuums of Care (CoC) are local planning bodies responsible for coordinating the full range of homelessness services in a geographic area, which may cover a city, county, metropolitan area, or an entire state.

Emergency Shelter is a facility with the primary purpose of providing temporary shelter for homeless people.

Homeless describes a person who lacks a fixed, regular, and adequate nighttime residence. Individual refers to a person who is not part of a family with children during an episode of homelessness. Individuals may be homeless as single adults, unaccompanied youth, or in multiple-adult or multiple-child households.

Other Permanent Housing is housing with or without services that are specifically for formerly homeless people, but that does not require people to have a disability. Parenting Youth are people under age 25 who are the parents or legal guardians of one or more children (under age 18) who are present with or sleeping in the same place as that youth parent, where there is no person over age 24 in the household.

Parenting Youth Household is a household with at least one parenting youth and the child or children for whom the parenting youth is the parent or legal guardian.

Rapid Rehousing (RRH) is a housing model designed to provide temporary housing assistance to people experiencing homelessness, moving them quickly out of homelessness and into permanent housing.

Permanent Supportive Housing (PSH) is a program designed to provide housing (projectand tenant-based) and supportive services on a long-term basis to formerly homeless people. HUD McKinney-Vento-funded programs require that the client have a disability for program eligibility, so the majority of people in PSH have disabilities **People in Families with Children** are people who are homeless as part of households that have at least one adult (age 18 and older) and one child (under age 18).

Point-in-Time Counts are unduplicated 1-night estimates of both sheltered and unsheltered homeless populations. The 1-night counts are conducted by Continuums of Care nationwide and occur during the last week in January of each year.

Safe Havens are projects that provide private or semi-private long-term housing for people with severe mental illness and are limited to serving no more than 25 people within a facility. People in safe havens are included in the 1-night PIT count but, at this time, are not included in the 1-year shelter count. Sheltered Homelessness refers to people who are staying in emergency shelters, transitional housing programs, or safe havens.

Transitional Housing Programs provide people experiencing homelessness a place to stay combined with supportive services for up to 24 months.

Unaccompanied Youth (under 18) are people who are not part of a family with children or accompanied by their parent or guardian during their episode of homelessness and who are under the age of 18.

Unaccompanied Youth (18 to 24) are people who are not part of a family with children or accompanied by their parent or guardian during their episode of homelessness, and who are between the ages of 18 and 24.

Unsheltered Homelessness refers to people whose primary nighttime residence is a public or private place not designated for, or ordinarily used as, regular sleeping accommodation for people (for example, the streets, vehicles, or parks).

Veteran refers to any person who served on active duty in the armed forces of the United States. This includes Reserves and National Guard members who were called up to active duty.

APPENDIX B: 2023 DATA DETAIL

Total Number of Households
Total Number of Persons (Adults and Children)
Number of Children (Under Age 18)
Number of Young Adults (Age 18-24)
Number of Adults (Over Age 24)
Number of Persons with Missing DOB

Sheltered Unsheltered 2023 Total 2022 Total Percent Change Emergency 41.8% 54.6% 165.0% 80.0% 41.4% N/C

Gender	(adults	and	children)
Female			

Female
Male
Transgender
Does Not Identify as Male/Female/Transgender
Client Doesn't Know / Client Refused
Missing / Non-HUD

124	10	134	84	59.5%
168	27	195	127	53.5%
0	3	3	2	200.0%
0	2	2	0	N/C
0	0	0	0	N/C
0	0	0	3	-100.0%

Non-Hispanic/Non-Latino
Hispanic/Latino
Client Doesn't Know / Client Refused
Missing / Non-HUD

Ethnicity (adults and children)

273	34	307	197	55.8%
22	1	23	5	360.0%
0	0	0	0	N/C
2	2	4	14	-71.4%

Race (adults and children)

White
Black or African-American
Asian
American Indian or Alaska Native
Native Hawaiian or Other Pacific Islander
Multiple Races
Client Doesn't Know / Client Refused
Missing / Non-HUD

182	26	208	120	73.3%
97	8	105	70	50.0%
1	0	1	6	-83.3%
1	1	2	4	-50.0%
0	0	0	0	N/C
12	1	13	4	225.0%
0	0	0	1	100.0%
4	1	5	14	-64.3%

Chronically Homeless Total Number of Households

Total	Num	ber of	House	hol	ds
Total	Num	ber of	Persor	าร	

43	13	56	38	47.4%
44	13	57	39	46.2%

Veterans

Total Number of Households
Total Number of Persons
Total Number of Veterans

26	4	30	19	57.9%
26	4	30	19	57.9%
26	4	30	19	57.9%

Households with at least one Adult and one Child

Total Number of Households

Total Number of Persons (Adults and Children)

Number of Children (Under Age 18)

Number of Young Adults (Age 18-24)

Number of Adults (Over Age 24)

Number of Persons with Missing DOB

Gender (adults and children)

Female

Male

Transgender

Does Not Identify as Male/Female/Transgender

Client Doesn't Know / Client Refused

Missing / Non-HUD

Ethnicity (adults and children)

Non-Hispanic/Non-Latino

Hispanic/Latino

Client Doesn't Know / Client Refused

Missing / Non-HUD

Race (adults and children)

White

Black or African-American

Asian

American Indian or Alaska Native

Native Hawaiian or Other Pacific Islander

Multiple Races

Client Doesn't Know / Client Refused

Missing / Non-HUD

Chronically Homeless

Total Number of Households

Sheltered	Unsheltered	2023 Total	2022 Total	Percent Change
Emergency				

Linergeney				
33	0	33	10	230.0%
89	0	89	30	196.7%
53	0	53	20	165.0%
4	0	4	2	200.0%
32	0	32	8	300.0%
0	0	0	0	0.0%

59	0	59	16
30	0	30	10
0	0	0	0
0	0	0	0
0	0	0	0
0	0	0	4

72	0	72	24
17	0	17	2
0	0	0	0
0	0	0	4

59	0	59	8
20	0	20	13
0	0	0	5
0	0	0	0
0	0	0	0
9	0	9	0
0	0	0	0
1	0	1	4

1	0	1	1	0.0%
2	0	2	2	0.0%

Households without Children

Total Number of Households

Total Number of Persons (Adults)

Number of Young Adults (Age 18-24)

Number of Adults (Over Age 24)

Number of Persons with Missing DOB

Gender

Female

Male

Transgender

Does Not Identify as Male/Female/Transgender

Client Doesn't Know / Client Refused

Missing / Non-HUD

Ethnicity

Non-Hispanic/Non-Latino

Hispanic/Latino

Client Doesn't Know / Client Refused

Missing / Non-HUD

Race

White

Black or African-American

Asian

American Indian or Alaska Native

Native Hawaiian or Other Pacific Islander

Multiple Races

Client Doesn't Know / Client Refused

Missing / Non-HUD

Chronically Homeless

Sheltered	Unsheltered	2023 Total	2022 Total	Percent Change
Emergency				

208	37	245	186	31.7%
208	37	245	186	31.7%
13	1	14	8	75.0%
195	36	231	178	29.8%
Λ	0	0	0	NI/C

65	10	75	68
138	27	165	116
3	0	3	2
2	0	2	0
0	0	0	0
0	0	0	0

201	34	235	172
5	1	6	3
0	0	0	0
2	2	4	11

123	26	149	112
77	8	85	57
1	0	1	1
1	1	2	1
0	0	0	0
3	1	4	3
0	0	0	0
3	1	4	12

42	13	55	37	48.6%

Households with Only Children (under age 18)

Total Number of Households

Total Number of Children (Under 18)

Sheltered	Unsheltered	2023 Total	2022 Total	Percent Change
Emergency				
0	0	0	0	0.0%
0	0	0	0	0.0%

Gender

Female

Male

Transgender

Does Not Identify as Male/Female/Transgender

Client Doesn't Know / Client Refused

Missing / Non-HUD

0	0	0	0
0	0	0	0
0	0	0	0
0	0	0	0
0	0	0	0
0	0	0	0

Ethnicity

Non-Hispanic/Non-Latino

Hispanic/Latino

Client Doesn't Know / Client Refused

Missing / Non-HUD

0	0	0	0
0	0	0	0
0	0	0	0
0	0	0	0

Race

White

Black or African-American

Asian

American Indian or Alaska Native

Native Hawaiian or Other Pacific Islander

Multiple Races

Client Doesn't Know / Client Refused

Missing / Non-HUD

0	0	0	0
0	0	0	0
0	0	0	0
0	0	0	0
0	0	0	0
0	0	0	0
0	0	0	0
0	0	0	0

Chronically Homeless

0	0	0	0	0.0%

VETERAN HOUSEHOLDS ONLY

Veteran Households with at least one Adult and one Child

Total Number of Households

Total Number of Persons (Adults and Children)

Total Number of Veterans

Sheltered	Unsheltered	2023 Total	2022 Total	Percent Change
Emergency				
0	0	0	0	0.0%
0	0	0	0	0.0%
0	0	0	0	0.0%

Gender (veterans only)

Female

Male

Transgender

Does Not Identify as Male/Female/Transgender

Client Doesn't Know / Client Refused

Missing / Non-HUD

0	0	0	0
0	0	0	0
0	0	0	0
0	0	0	0
0	0	0	0
0	0	0	0

Ethnicity (veterans only)

Non-Hispanic/Non-Latino

Hispanic/Latino

Client Doesn't Know / Client Refused

Missing / Non-HUD

0	0	0	0
0	0	0	0
0	0	0	0
0	0	0	0

Race (veterans only)

White

Black or African-American

Asian

American Indian or Alaska Native

Native Hawaiian or Other Pacific Islander

Multiple Races

Client Doesn't Know / Client Refused

Missing / Non-HUD

0	0	0	0
0	0	0	0
0	0	0	0
0	0	0	0
0	0	0	0
0	0	0	0
0	0	0	0
0	0	0	0

Chronically Homeless (veterans only)

Total Number of Households

0	0	0	0	0.0%
0	0	0	0	0.0%

VETERAN HOUSEHOLDS ONLY

Veteran Households without Children

Total Number of Households

Total Number of Persons

Total Number of Veterans

Gender (veterans only)

Female

Male

Transgender

Does Not Identify as Male/Female/Transgender

Client Doesn't Know / Client Refused

Missing / Non-HUD

Ethnicity (veterans only)

Non-Hispanic/Non-Latino

Hispanic/Latino

Client Doesn't Know / Client Refused

Missing / Non-HUD

Race (veterans only)

White

Black or African-American

Asian

American Indian or Alaska Native

Native Hawaiian or Other Pacific Islander

Multiple Races

Client Doesn't Know / Client Refused

Missing / Non-HUD

Chronically Homeless (veterans only)

Sheltered	Unsheltered	2023 Total	2022 Total	Percent Change
Emergency				

<u> </u>				
26	4	30	19	57.9%
26	4	30	19	57.9%
26	4	30	19	57.9%

2	3	5	3
23	1	24	16
1	0	1	0
0	0	0	0
0	0	0	0
0	0	0	1

25	3	28	19
1	1	2	0
0	0	0	0
0	0	0	0

13	2	15	12
11	1	12	5
0	0	0	0
0	1	1	0
0	0	0	0
2	0	2	1
0	0	0	0
0	0	0	1

8	3	11	5	120.0%

UNACCOMPANIED YOUTH HOUSEHOLDS

Total Number of Unaccompanied Youth Households
Total Number of Unaccompanied Youth
Number of Unacc Youth (under 18)
Number of Unacc Youth (18 - 24)

Shelte	red	Unsheltered	2023 Total	2022 Total	Percent Change
Emerg	ency				
15		1	16	8	100.0%
15		1	16	8	100.0%
0		0	0	0	0.0%
15		1	16	8	100.0%

Gender (unaccompanied youth)

Female

Male

Transgender

Does Not Identify as Male/Female/Transgender

Client Doesn't Know / Client Refused

Missing / Non-HUD

9	0	9	5
5	1	6	3
0	0	0	0
1	0	1	0
0	0	0	0
0	0	0	0

Ethnicity (unaccompanied youth)

Non-Hispanic/Non-Latino

Hispanic/Latino

Client Doesn't Know / Client Refused

Missing / Non-HUD

15	1	16	7
0	0	0	1
0	0	0	0
0	0	0	0

Race (unaccompanied youth)

White

Black or African-American

Asian

American Indian or Alaska Native

Native Hawaiian or Other Pacific Islander

Multiple Races

Client Doesn't Know / Client Refused

Missing / Non-HUD

9	1	10	4
5	0	5	4
0	0	0	0
1	0	1	0
0	0	0	0
0	0	0	0
0	0	0	0
0	0	0	0

Chronically Homeless (unaccompanied youth)

Total Number of Households
Total Number of Persons

0	0	0	1	100.0%
0	0	0	1	100.0%

PARENTING YOUTH HOUSEHOLDS

Total Number of Parenting Youth Households

Total Number of Persons in Parenting Youth Households

Number of Parenting Youth (youth parents only)

Number of Parenting Youth (under 18)

Number of Parenting Youth (18 - 24)

Number of Children with Parenting Youth (children under 18 with parents under 25)

Number of Persons Missing HoH

Gender (vouth	parents	only)
Ochaci i	youth	parciilo	

Female

Male

Transgender

Does Not Identify as Male/Female/Transgender

Client Doesn't Know / Client Refused

Missing / Non-HUD

Ethnicity (youth parents only)

Non-Hispanic/Non-Latino

Hispanic/Latino

Client Doesn't Know / Client Refused

Missing / Non-HUD

Race (youth parents only)

White

Black or African-American

Asian

American Indian or Alaska Native

Native Hawaiian or Other Pacific Islander

Multiple Races

Client Doesn't Know / Client Refused

Missing / Non-HUD

Chronically Homeless

Total Number of Households

Sheltered	Unsheltered	2023 Total	2022 Total	Percent Change
Emergency				
2	0	2	2	200.0%
5	0	5	4	400.0%
2	0	2	2	200.0%
0	0	0	2	200\$%
2	0	2	2	200.0%
3	0	3	2	200.0%
0	^	^	Λ	N/C

2	0	2	2
0	0	0	0
0	0	0	0
0	0	0	0
0	0	0	0
0	0	0	0

2	0	2	2
0	0	0	0
0	0	0	0
0	0	0	0

2	0	2	2
0	0	0	0
0	0	0	0
0	0	0	0
0	0	0	0
0	0	0	0
0	0	0	0
0	0	0	0

0	0	0	0	N/C
0	0	0	0	N/C

Homeless Subpopulations

Adults with a Serious Mental Illness

Adults with a Substance Use Disorder

Adults with HIV/AIDS

Victims of Domestic Violence (Optional)

Sheltered	Unsheltered
Emergency	
86	13
57	5
1	2
31	7

APPENDIX C: HOUSING INVENTORY COUNT

Project Type	Organization Name	Project Name	Bed Type	Target Pop.	Veteran Beds HH w/ Children	Youth Beds HH w/ Children	CH Beds HH w/ Children	Veteran Beds HH w/o Children	Youth Beds HH w/o Children	CH Beds HH w/o Children	CH Beds HH w/ only Children	Year- Round Beds	Total Seasonal Beds	Overflow Beds	PIT Count	Total Beds	Utilization Rate
RRH	ARCH Services	New Beginnings		NA	0	0		3	0)		3			3	3	100%
ES	ARCH Services	BRBH Beds	Facility-based	NA	0	0		0	0)		2	0	0	2	2	100%
ES	ARCH Services	Families and Single Women	Facility-based	NA	0	0		0	0)		10	0	0	9	10	90%
		Veterans Housing (Contract) Healing Haven	Facility-based	NA NA	0	0	0	15 0		31	0	15 31		0	9	15 31	60% 68%
		Heroes Haven		NA	0	0	0		0	7 31	0	7			7	7	100%
	Council of Community				0		0	,	0	, ,	0	,			/		
		City of Roanoke ESG - RRH		NA	0	0		0	0)		3			3	3	100%
RRH		DHCD - RRH		NA	0	0		0	1			15			15	15	100%
RRH		ESG-CV - RRH - City of Roanoke		NA	0	O		0	1			10			10	10	100%
	· ·	Virginia Housing Trust Fund -															
		RRH		NA	0	0		0	2	!		19			19	19	100%
	Family Promise of Greater	_															
	Roanoke	Children	Other beds	NA	0	0		0	0)		12	. 0	2	12	14	86%
ES	Rescue Mission of Roanoke	Respite	Facility-based	NA	0	0		0	0)		11			2	11	18%
ES	Rescue Mission of Roanoke	Men's Shelter	Facility-based	NA	0	0		0	0			225	0	10	124	235	53%
	Rescue Mission of												_				
ES		Women and Children	Facility-based	NA	0	0		0	0			98	0	0	98	98	100%
	Roanoke Redevelopment		,														
ОРН	and Housing Authority	Emergency Housing Vouchers		NA	0	0		0	0			37	,		37	37	100%
	,	Safehome Systems Inc.	Facility-based	DV	0	0		0	0)		16	0	0	3	16	19%
	Salem Veteran Affairs Medical Center	HUD-VASH		NA	6	0	0	86	0	0	0	104			104	104	100%
			F 110 1						_					_			
ES		Turning Point	Facility-based	DV	0	0		0	0)		60	0	0	11	60	18%
		DV Services - Emergency	Facility I	D./		_			_				_				40001
ES	Ö	Shelter	Facility-based	DV	0	0	1	0	0	1		27	0		27	27	100%
RRH		Supportive Services for Veteran Families		NA	3	0		28	0)		38			38	38	100%
					Sum : 9	Sum : 0	Sum : 0	Sum : 139	Sum : 4	Sum : 38	Sum : 0	Sum : 743	Sum : 0	Sum : 12	Sum : 554		

APPENDIX D: SURVEYS INSTRUMENTS

"I'd like to ask you some questions to help us better understand homelessness, and improve housing and support services. Your name and identifying information will not be shared outside this agency. You do not need to share your name or social security number if you are uncomfortable."

Have you already completed this survey this week?	□No	□Yes	If "Yes", end of survey.	
Where did you sleep on the night of January 25 th , 2023?				\square Refused
(if not a homeless living situation, then end of survey)				
COVID-19 Vaccine Section				
Have you ever had COVID-19?	□No □\	Yes, tested +	- ☐Yes, not tested ☐Don't Know	Refused
How many COVID-19 Vaccine doses have you received?	□ 0 □ 1	□ 2 □ 3	□4 □5 □6+ □Don't Know	Refused
Are you willing to stay current on COVID-19 vaccination?	□No	□Yes	☐Doesn't Know	Refused
Demographic Section (included in client's HMIS profile page	ge)			
What is your gender?	Female	Male	☐Transgender ☐Questioning	Refused
(check <u>all</u> that apply)	☐A gende		n singularly female or male (e.g. no	
Race	Americ	an Indian, A	laska Native, or Indigenous 🔲 Asia	an 🗖 Black
(check <u>all</u> that apply)	□Native	Hawaiian or	Pacific Islander	Refused
Ethnicity	□Non-His	spanic/Non-	·Latin(a)(o)(x) Hispanic/Latin(a	a)(o)(x) Refused
Highest level of education attained	□None	□ K-8	☐Some High School ☐ High S	School Grad
	□GED	Some	College (incl. technical/community	
	College	Graduate	Post Graduate	Refused
How many dependent children do you have with you?				
				Refused
Have you ever served in the U.S. Military?	□No	Yes		Refused
If yes, were you in combat?	□No	□Yes		Refused
If yes, what was the character of your discharge?	Honora			ad Conduct
Have you are been in factor and?	Dishon		Uncharacterized	Refused
Have you ever been in foster care?	□No	Yes		Refused
Have you ever been in jail? Have you ever been in prison?	□No □No	Yes		Refused
-	L INO	□Yes		Refused
Housing Section				
In which locality did you live prior to becoming homeless?	Roanok	•	□ Salem □ Roanoke Cou	• •
(If other, please specify City and State)		urt County		any County
If you moved here from another locality, why did you	Other_			Refused
If you moved here from another locality, why did you move to this area?				
ZIP code of last permanent address				
(also, please check the type of ZIP code)			Full Partial Doesn't Know	Refused
Approximate date current homelessness started?				
		_		Refused
Number of times literally homeless in the past 3 years?				_
Takal mumban af manaka hanyala sa ta dha mada 2000.			☐Doesn't Know	Refused
Total number of months homeless in the past 3 years?			☐Doesn't Know	Refused
Did eviction lead to your current episode of homelessness?	□No	 Yes	Doesn't Know	Refused
Primary reason for homelessness?	Loss of			ance Abuse
(please check only the one most significant reason, or	1		/low income Domestic Viole	
write-in a custom reason below) □Other:	☐Health/		☐Mental Health ☐Substanda	
	1	From Instit		_
	1		d Relationship Conflict Crimi	
		l Condition	☐Utility Shutoff ☐ Mortgage F	-
	1	Housing Sul		
			Loss of Benefits □ Death of Fa	-
				Defused

If unsheltered, primary shelter?	reason for sleeping outside vs. in a					
being without housing						
Domestic Violence Se			_			
Victim of Domestic Vio Are you currently fleei violence, sexual assaul	ng domestic violence, dating	□No □No	□Yes □Yes		☐ Refused ☐ Refused	
Health Section	<u> </u>					
your mobility?	ent physical disability that limits	□No	□Yes		Refused	
(i.e., wheelchair, amputation, unable to climb stairs, etc.) Do you have any of the following conditions? (check <u>all</u> that apply; if other, please specify)		□ Physical Disability □ Developmental □ Mental Health Disorder □ Substance Use Disorder □ Chronic Health Condition □ HIV/AIDS □ Other □				
	surance do you receive, if any? if other, please specify)	□ None □ Medicaid □ Medicare □ VA □ Private Insurance □ Other □				
How do you mainly get around? (check <u>all</u> that apply; if other, please specify)		□ Licensed Motorized Vehicle □ Valley Metro Bus □ Walk □ Ride with friends/family □ Wheelchair/Mobility Device □ Bicycle/Scooter □ Other				
Household Information	on (Fill out one per household – used	to match up	househo	ld men	nbers by Head of Household)	
Client is Head of House		□No	□Yes		☐Doesn't Know ☐Refused	
Name (or code) of Hea	d of Household:					
Number of adults (18+	•	Number of	f children	in youı	r household:	
Household Composit						
Household member 1	Name (or code)			Age	Relationship	
Household member 2						
Household member 3						
Household member 4						
Household member 5						
Household member 6						
Household member 7						

Administration

Interviewer's Name	Agency	□ Team □ Staff □ Volunteer		
Survey Date	Survey Time	Survey Location		
DD/MM/YYYY//				

Opening Script

Every assessor in your community regardless of organization completing the VI-SPDAT should use the same introductory script. In that script you should highlight the following information:

- the name of the assessor and their affiliation (organization that employs them, volunteer as part of a Point in Time Count, etc.)
- the purpose of the VI-SPDAT being completed
- that it usually takes less than 7 minutes to complete
- that only "Yes," "No," or one-word answers are being sought
- · that any question can be skipped or refused
- · where the information is going to be stored
- that if the participant does not understand a question or the assessor does not understand the question that clarification can be provided
- the importance of relaying accurate information to the assessor and not feeling that there is a correct or preferred answer that they need to provide, nor information they need to conceal

Basic Information

First Name	Nickname		Last Name		
In what language do you feel best	able to	express yourself?			
DD/MM/YYYY//	•	•	□ Yes	□ No	
IF THE PERSON IS 60 YEARS OF AG	GE OR OI	DER THEN SCORE 1			SCORE:

"I'd like to ask you some questions to help us better understand homelessness, and improve housing and support services. Your name and identifying information will not be shared outside this agency. You do not need to share your name or social security number if you are uncomfortable."

Have you already completed this survey this week?	□No	☐Yes If "Yes", end of survey.
Where did you sleep on the night of January 25 th , 2023? (if not a homeless living situation, then end of survey)		Refused
COVID-19 Vaccine Section		
Have you ever had COVID-19?	□No □Ye	es, tested + Yes, not tested Don't Know Refused
How many COVID-19 Vaccine doses have you received?		□2 □3 □4 □5 □6+ □Don't Know □Refused
Are you willing to stay current on COVID-19 vaccination?	□No	☐Yes ☐Doesn't Know ☐Refused
Demographic Section (included in client's HMIS profile page	ge)	
What is your gender?	Female	☐Male ☐Transgender ☐Questioning ☐Refused
(check <u>all</u> that apply)	☐A gender	other than singularly female or male (e.g. non-binary)
Race	America	n Indian, Alaska Native, or Indigenous Asian Black
(check <u>all</u> that apply)	☐Native H	awaiian or Pacific Islander
Ethnicity	□Non-Hisp	panic/Non-Latin(a)(o)(x) \square Hispanic/Latin(a)(o)(x) \square Refused
Highest level of education attained	None	□ K-8 □ Some High School □ High School Grad
	□GED	Some College (incl. technical/community college)
Harry manny damandant abilduan da yari baya wata wata yari	College 0	Graduate Post Graduate Refused
How many dependent children do you have with you?		☐Refused
Have you ever served in the U.S. Military?	□No	☐Yes ☐Refused
If yes, were you in combat?	□No	☐Yes ☐Refused
If yes, what was the character of your discharge?	Honorab	le Other than Honorable Dad Conduct
	Dishonor	rable Uncharacterized Refused
Have you ever been in foster care?	□No	□Yes □Refused
Have you ever been in jail?	□No	☐Yes ☐Refused
Have you ever been in prison?	□No	□Yes □Refused
Housing Section		
In which locality did you live prior to becoming homeless?	Roanoke	City Salem Roanoke County/Vinton
(If other, please specify City and State)	Botetour	t County
	Other_	Refused
If you moved here from another locality, why did you move to this area?		
ZIP code of last permanent address		
(also, please check the type of ZIP code)		☐ Full ☐ Partial ☐ Doesn't Know ☐ Refused
Approximate date current homelessness started?		
Number of times literally homeless in the past 3 years?		
		Doesn't Know □Refused
Total number of months homeless in the past 3 years?		Doesn't Know Refused
Did eviction lead to your current episode of homelessness?	□No	Yes Doesn't Know Refused
Primary reason for homelessness?	Loss of Jo	bb No Affordable Housing Substance Abuse
(please check only the one most significant reason, or	Underen	nployment/low income
write-in a custom reason below) □Other:	☐Health/S	afety
	Release I	From Institution
		w/ Landlord Relationship Conflict Criminal Activity
		Condition Utility Shutoff Mortgage Foreclosure
		ousing Subsidy
	Loss of C	hild Care Loss of Benefits Death of Family/Friend
	1	Refused

shelter?	reason for sleeping outside vs. in a				□R	efused
Domestic Violence Se	oction					
Victim of Domestic Vio		□No	□Yes		Пр	efused
	ng domestic violence, dating	□No	Yes			efused
Health Section	or stanting.					
Do you have a permanyour mobility?	ent physical disability that limits	□No	□Yes		□R	efused
Do you have any of the	e following conditions? if other, please specify)	☐ Physical Disability ☐ Developmental ☐ Mental Health Disorder ☐ Substance Use Disorder ☐ Chronic Health Condition ☐ HIV/AIDS ☐ Other				
	surance do you receive, if any? if other, please specify)	□None □Medicaid □Medicare □VA □Private Insurance □Other				urance
How do you mainly get (check <u>all</u> that apply;	around? if other, please specify)	□ Licensed Motorized Vehicle □ Valley Metro Bus □ Walk □ Ride with friends/family □ Wheelchair/Mobility Device □ Bicycle/Scooter □ Other □ Valley Metro Bus □ Walk				
Household Information	on (Fill out one per household – used	to match up	househo	old mem	nbers by Head of Household)	
Client is Head of House		□No	□Yes			efused
Name (or code) of Hea	d of Household:					
Number of adults (18+)) in your household:	Number of	children	in your	household:	
Household Compositi	ion:					
	Name (or code)			Age	Relationship	
Household member 1						
Household member 2						
Household member 3						
Household member 4						
Household member 5						
Household member 6						
Household member 7						

A. History of Housing and Homelessness			
	Safe Hav	onal Housing ven	
	Refused	ŀ	
IF THE PERSON ANSWERS ANYTHING OTHER THAN "SHELTER", "TRANS OR "SAFE HAVEN", THEN SCORE 1.	ITIONAL	. HOUSING",	SCORE:
How long has it been since you lived in permanent stable housing?		☐ Refused	
3. In the last three years, how many times have you been homeless?		_ □ Refused	
IF THE PERSON HAS EXPERIENCED 1 OR MORE CONSECUTIVE YEARS O AND/OR 4+ EPISODES OF HOMELESSNESS, THEN SCORE 1.	F HOMEI	LESSNESS,	SCORE:
B. Risks			
4. In the past six months, how many times have you			
a) Received health care at an emergency department/room?		_ □ Refused	
b) Taken an ambulance to the hospital?		☐ Refused	
c) Been hospitalized as an inpatient?		☐ Refused	
d) Used a crisis service, including sexual assault crisis, mental health crisis, family/intimate violence, distress centers and suicide prevention hotlines?		_ □ Refused	
e) Talked to police because you witnessed a crime, were the victim of a crime, or the alleged perpetrator of a crime or because the police told you that you must move along?		_ □ Refused	
f) Stayed one or more nights in a holding cell, jail or prison, wheth that was a short-term stay like the drunk tank, a longer stay for more serious offence, or anything in between?		_ □ Refused	
IF THE TOTAL NUMBER OF INTERACTIONS EQUALS 4 OR MORE, THEN SEMERGENCY SERVICE USE.	CORE 1	FOR	SCORE:
5. Have you been attacked or beaten up since you've become homeless?	Y □ N	□ Refused	
6. Have you threatened to or tried to harm yourself or anyone else in the last year?	Y 🗆 N	□ Refused	
IF "YES" TO ANY OF THE ABOVE, THEN SCORE 1 FOR RISK OF HARM.			SCORE:

7. Do you have any legal stuff going on right now that may result in you being locked up, having to pay fines, or that make it more difficult to rent a place to live?	□Y	□N	□ Refused	
IF "YES," THEN SCORE 1 FOR LEGAL ISSUES.				SCORE:
8. Does anybody force or trick you to do things that you do not want to do?	□ Y	□N	□ Refused	
9. Do you ever do things that may be considered to be risky like exchange sex for money, run drugs for someone, have unprotected sex with someone you don't know, share a needle, or anything like that?	□ Y	□N	□ Refused	
IF "YES" TO ANY OF THE ABOVE, THEN SCORE 1 FOR RISK OF EXPLO	OITATIO	ON.		SCORE:
C. Socialization & Daily Functioning				
10. Is there any person, past landlord, business, bookie, dealer, or government group like the IRS that thinks you owe them money?	□ Y	□N	□ Refused	
At Davis and any many from the government a manife			□ Dofused	
11. Do you get any money from the government, a pension, an inheritance, working under the table, a regular job, or anything like that?	ЦY	⊔N	□ Refused	
an inheritance, working under the table, a regular job, or				SCORE:
an inheritance, working under the table, a regular job, or anything like that? IF "YES" TO QUESTION 10 OR "NO" TO QUESTION 11, THEN SCORE 1	FOR N	MONEY		SCORE:
 an inheritance, working under the table, a regular job, or anything like that? IF "YES" TO QUESTION 10 OR "NO" TO QUESTION 11, THEN SCORE 1 MANAGEMENT. 12.Do you have planned activities, other than just surviving, that 	FOR N	MONEY		SCORE:
 an inheritance, working under the table, a regular job, or anything like that? IF "YES" TO QUESTION 10 OR "NO" TO QUESTION 11, THEN SCORE 1 MANAGEMENT. 12.Do you have planned activities, other than just surviving, that make you feel happy and fulfilled? 	FOR N	MONEY □ N		
 an inheritance, working under the table, a regular job, or anything like that? IF "YES" TO QUESTION 10 OR "NO" TO QUESTION 11, THEN SCORE 1 MANAGEMENT. 12. Do you have planned activities, other than just surviving, that make you feel happy and fulfilled? IF "NO," THEN SCORE 1 FOR MEANINGFUL DAILY ACTIVITY. 13. Are you currently able to take care of basic needs like bathing, changing clothes, using a restroom, getting food and clean 	FOR N	MONEY □ N	□ Refused	
an inheritance, working under the table, a regular job, or anything like that? IF "YES" TO QUESTION 10 OR "NO" TO QUESTION 11, THEN SCORE 1 MANAGEMENT. 12. Do you have planned activities, other than just surviving, that make you feel happy and fulfilled? IF "NO," THEN SCORE 1 FOR MEANINGFUL DAILY ACTIVITY. 13. Are you currently able to take care of basic needs like bathing, changing clothes, using a restroom, getting food and clean water and other things like that?	FOR A	MONEY □ N	□ Refused	SCORE:

D. Wel	llness
--------	--------

15. Have you ever had to leave an apartment, shelter program, or other place you were staying because of your physical health?		□N	☐ Refused	
16.Do you have any chronic health issues with your liver, kidneys, stomach, lungs or heart?	□ Y	□N	☐ Refused	
17. If there was space available in a program that specifically assists people that live with HIV or AIDS, would that be of interest to you?	□ Y	□N	□ Refused	
18. Do you have any physical disabilities that would limit the type of housing you could access, or would make it hard to live independently because you'd need help?	□ Y	□N	□ Refused	
19.When you are sick or not feeling well, do you avoid getting help?	□ Y	□N	☐ Refused	
20. FOR FEMALE RESPONDENTS ONLY: Are you currently pregnant?	□ Y	□N	□ N/A or Refused	
LE MARCE TO ANNA OF THE ARROY THEN SCORE 4 FOR RINGER HER				SCORE:
IF "YES" TO ANY OF THE ABOVE, THEN SCORE 1 FOR PHYSICAL HEA	LIH.			
21. Has your drinking or drug use led you to being kicked out of an apartment or program where you were staying in the past?	□ Y	□N	☐ Refused	
22. Will drinking or drug use make it difficult for you to stay housed or afford your housing?	□ Y	□N	☐ Refused	
IF "YES" TO ANY OF THE ABOVE, THEN SCORE 1 FOR SUBSTANCE US	E			SCORE:
IF TES TO ANT OF THE ABOVE, THEN SCORE I FOR SUBSTANCE US	E.			
23. Have you ever had trouble maintaining your housing, or been k apartment, shelter program or other place you were staying, be			an	
a) A mental health issue or concern?	\square Y	\square N	☐ Refused	
b) A past head injury?	\Box Y	\square N	☐ Refused	
c) A learning disability, developmental disability, or other impairment?	□ Y	□N	□ Refused	
24. Do you have any mental health or brain issues that would make it hard for you to live independently because you'd need help?	□ Y	□N	□ Refused	
				SCORE:
IF "YES" TO ANY OF THE ABOVE, THEN SCORE 1 FOR MENTAL HEALTH.				
		<u> </u>		
IF THE DESPONENT SCOPED 1 FOR DHYSICAL HEALTH AND 1 FOR SURSTANCE USE AND 1				
IF THE RESPONENT SCORED 1 FOR PHYSICAL HEALTH AND 1 FOR SUBSTANCE USE AND 1 FOR MENTAL HEALTH , SCORE 1 FOR TRI-MORBIDITY .				

25. Are there any medications that a doctor said you should be taking that, for whatever reason, you are not taking?	□ Y	□N	□ Refused	
26. Are there any medications like painkillers that you don't take the way the doctor prescribed or where you sell the medication?	□ Y	□N	□ Refused	
IF "VES" TO ANY OF THE ABOVE SCORE 1 FOR MEDICATIONS				SCORE:
IF "YES" TO ANY OF THE ABOVE, SCORE 1 FOR MEDICATIONS .				
27. YES OR NO: Has your current period of homelessness been caused by an experience of emotional, physical, psychological, sexual, or other type of abuse, or by any other trauma you have experienced?	□ Y	□N	□ Refused	
IF "VEC" COOPE 4 FOR ARRICE AND TRAILING				SCORE:
IF "YES", SCORE 1 FOR ABUSE AND TRAUMA.				

Scoring Summary

DOMAIN	SUBTOTAL	RESULTS			
PRE-SURVEY	/1	Score:	Recommendation:		
A. HISTORY OF HOUSING & HOMELESSNESS	/2	0-3:	no housing intervention		
B. RISKS	/4		an assessment for Rapid		
C. SOCIALIZATION & DAILY FUNCTIONS	/4		Re-Housing		
D. WELLNESS	/6	8+:	an assessment for Permanent		
GRAND TOTAL:	/17		Supportive Housing/Housing First		

Follow-Up Questions

On a regular day, where is it easiest to find you and what time of day is easiest to do so?	place: or
Is there a phone number and/or email where someone can safely get in touch with you or leave you a message?	phone: () email:
Ok, now I'd like to take your picture so that it is easier to find you and confirm your identity in the future. May I do so?	☐ Yes ☐ No ☐ Refused

Communities are encouraged to think of additional questions that may be relevant to the programs being operated or your specific local context. This may include questions related to:

- military service and nature of legal status in country discharge
- ageing out of care
- mobility issues

- income and source of it
- current restrictions on where a person can legally reside
- children that may reside with the adult at some point in the future
- safety planning